### **ARUASPIRIT**

## BOATS CREATE TO INSPIRE


Spend time with your family, go fishing with friends or just enjoy the drive of the waves - all this becomes possible with AQUASPIRIT boats

### CONTENT

SPIRIT 700	80
SPIRIT 585	14
SPIRIT 530	20
SPIRIT 450C	26
SPIRIT 350S	32
SPIRIT 350C	33
SPIRIT 350	34
SPIRIT 290	36
CONTACTS AND PARTNERS	44

### HONORING THE CRAFT

The Full production circle of high-quality RIB type boats with an aluminum hull for both leisure and professional use.





5



SPIRIT models perform a new round in the development of classic RIB boats, representing a combination of our experienced staff, sophisticated technology and high-quality materials. Stylish and ergonomic design, diverse product range, optimal weight and perfect performance features will undoubtedly fulfill all your special requirements. A feeling of drive and euphoric mood while driving SPIRIT boats are difficult to express in words, it is worth going through such a buzz on your own.



# **ARUASPIRIT**

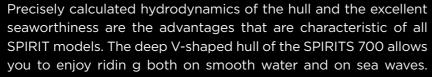
Spirit 700 is the flagmanship model of AQUASPIRIT, which combines a modern fast-paced design, incredible interior space with excellent seaworthiness. The concept of creating this RIB boat is the combination of a fully aluminium boat with a D-shaped tube that increases performance and safety. Thanks to the use of a D-shaped tube, a significantly larger internal space has been achieved in comparison with traditional RIB type boats. Not one traditional 7m long RIB offers as much space as the SPIRITS 700 - a new level with an internal width of more than two meters.



**\$700** - impresses by creating stylish, modern and user-friendly designs using sophisticated and ingenious solutions from marine aluminum.

**\$700** - with the wide variety of additional options, you can create the boat of your dreams.





Stop searching, you found it!

SPIRIT 700 - Quality and comfort in a new fresh look, all at once.

 MODEL
 CAPACITY
 LOAD
 POWER
 BEAM
 LENGTH

 SPIRIT 700
 11 ppl
 1340 kg
 250 h.p.
 2,85 m
 6,995 m

SPIRIT 700

### **ATTENTION TO DETAILS**



- Deep V aluminum hull, 210
- Hydraulic steering system
- PVC deck covering
- Storage lockers
- Hull ventilation system
- Self-draining cockpit
- Built in fuel tank (300L)
- Electric pump (12V)
- Automatic bilge pump
- Battery container
- Ladder
- Bow platform
- Set of cushions (as shown on the picture
- above)
- Navigation lights
- Rails



# **ARUASPIRIT**

Spirit 585 with D-shape tube, provides what you'd expect from a much larger RIB but with robustness to the extreme. Two console options (dual or conventional center console) and space for up to 9 passengers.







There is hardly a boat of this size that is so grown-up, but also equally agile and sporty as the SPIRIT 585.

 MODEL
 CAPACITY
 LOAD
 POWER
 BEAM
 LENGTH

 585 DC/CC
 9/8 ppl
 1050 kg
 150 h.p.
 2,46 m
 5,85 m

16

#### **ATTENTION TO DETAILS**

- Marine aluminium hull EN AW5083-H111
- Aft platforms
- Central steering console
- Stern seat
- Bow seat
- Anti-slip coating on deck
- Steerin system
- Battery box 100Ah
- Aft handrails for passengers
- Bow railings
- Bowstep platform
- PVC fender profile
- Towing eyelets
- Cleats
- Fuel system (tank 132l)
- Navigation lights
- Main switch
- Switch panel
- Automatic bilge pump
- Forced cockpit pump (since July 2023)
- Front console cushions
- Stern sofa cusions
- Seat cushions behind console



# ENGINEERED FOR PERFECTION

Spirit 530 combining swift forms with a seaworthy hull made of EN AW 5083 aluminum and an innovative interior. The boat demonstrates excellent speed and driving characteristics with engines from 70 up to 100 hp. and is able to satisfy even the most demanding and sophisticated User.



**ARUASPIRIT** 

**\$530 DC** - two aluminum consoles located on the sides of the boat distinguish it from the traditional models of competitors.

**\$530 CC** - exceeds all expectations for a RIB of this size. It handles incredibly mature, stable, safe and very seaworthy.





Well-orchestrated body lines allow distinctive ride over the waves in different weather conditions. Perfect stability and a light buoyancy will guarantee a comfortable ride. Inner installation of seats offers comfortable accommodation for a crew of 7 people.

 MODEL
 CAPACITY
 LOAD
 POWER
 BEAM
 LENGTH

 530 DC/SC
 7 ppl
 1000 kg
 100 h.p.
 2,31 m
 5,35 m

#### **ATTENTION TO DETAILS**



- Marine aluminium hull EN AW5083-H111
- Aft platforms
- Double or central steering console with windshield and
- seating/steering and pas. consoles with front seat
- Anti-slip coating on deck
- Steerin system
- Battery box 60Ah
- PVC fender profile
- Towing eyelets
- Fuel system (tank 62l)
- Navigation lights
- Towing eyelets
- Main switch
- Switch panel
- Automatic bilge pump
- Front console cushions
- Stern sofa cusions



### A HIGHER STANDARD



SPIRIT 450 is distinguished by its versatility, which provides possibility to use the boat for both leisure and professional purposes. This boat is the perfect choice for an active family recreation or a vacation with friends, waterskiing, and cruises. Besides that, due to its layout, the boat offers great opportunities for fishing.



The boat has a large cockpit and a sufficient number of baggage **S450 C** - one of the most popular models of AQUASPIRIT Company. lockers, which is especially valuable for boats of this class. SPIRIT



The company's motto is: Boats created to inspire! The feeling of drive and euphoria that gives the control of the boat SPIRIT 450 is difficult to convey in words, it has to be felt by Yourself!

 MODEL
 CAPACITY
 LOAD
 POWER
 BEAM
 LENGTH

 450 C
 6 ppl
 750 kg
 75 h.p.
 2,14 m
 4,42 m

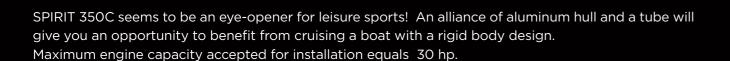
### **ATTENTION TO DETAILS**



- Marine aluminium hull EN AW5083-H111
- Anti-slip coating on deck
- Steering console with windshield and seat
- Bench seat at the rear
- Bow seat
- Steerin system
- Navigation lights
- Automatic bilge pump
- Battery box
- Battery switch
- Switch panel
- Handles
- PVC fender profile
- Exterior transom pad
- Keel guard
- Tube protection



# MORE POWER TO YOU






**SPIRIT** 

**\$350 SC** - sport combines the driving experience of a jet ski with the easy handling of an inflatable boat.

**S350 C** with a bench seat for two people and a side console with a steering wheel





The 350 models are ideal tenders for superyachts. This line of aluminum boats has compact dimensions and a spacious cockpit. Thanks to their lightweight and attractive design, these boats will perfectly complement the yacht and provide a reliable connection to the mainland.

MODEL	CAPACITY	LOAD	POWER	BEAM	LENGTH
350 SC/C	4 ppl	506 kg	30 h.p.	1,68 m	3,50 m

## TRADITION MEETS PROGRESS

SPIRIT 350, 320 and 290 are the perfect companions for your sailing or motor yacht. They combine light weight and great robustness. Attributes highly valued by seasoned seafarers. These models have the same structure and differ only in terms of length and seat thwarts and additionally, can be supplied with a side console, which is designed for being remotely controlled.





350

CAPACITY LOAD POWER BEAM LENGTH

4 ppl 520 kg 30 h.p. 1,68 m 3,50 m

320

CAPACITY LOAD POWER BEAM LENGTH 3+1 ppl 420 kg 15 h.p. 1,68 m 3,20 m

290

CAPACITY LOAD POWER BEAM LENGTH
3 ppl 390 kg 11 h.p. 1,58 m 2,90 m







### PARTNERS ALL OVER THE WORLD





«AQUASPIRIT» LLCUkraine,03083,Kyiv, Pyrohivskyy shliah, 34 t./f.: +38 044 351 75 89 t.: +38 050 387 20 67

aquaspirit.boats

info@aquaspirit.com.ua

# WELCOME TO AQUASPIRIT TEAM

